

2016 PRODUCT CATALOG

This is the Future.

- FORTUNE

Workplace is the heartbeat of the modern office.
Join the movement.





Select your...

DESK

Your working space is expressive of your professional identity. Utilize your existing standing desks or *Workplace's* customizable options to find your perfect fit.







DT3 - For Existing Standing Desks

Create your ideal working experience by placing any *Workplace* bike or treadmill under your current standing desk. The portable, low-profile DT3 console allows for unobtrusive desktop placement and easy access to control buttons and activity data.



DT5 - Manual Height Adjustment Desk

The DT5 desktop comes with integrated armrests and a Bluetooth-enabled console, perfect for extended working comfort and informed activity. A stable, interlocking design promotes safe use with all *Workplace* treadmills. The desktop manually adjusts from 41" to 55" (104 - 139 cm) in height.



DT7 - Electric Height Adjustment Desk

Bluetooth

38" W x 29" D or 48" W x 29" D (Desktop)

The DT7 desktop height adjusts electronically at the push of a button, perfect for individual or for communal desks for multiple employees. The DT7 features dual height presets, padded armrests, and an integrated Bluetooth console. The desktop electronically adjusts from 40" to 53" (101 - 134 cm).

SPECIFICATIONS

DT3 **SPECS** Display Red LED Display White LED Display Distance, Calories Burned, Time, Speed, Distance, Calories Burned, Time, Speed, Readouts Step Count (Treadmills), Resistance (Bike) Step Count (Treadmills), Revolutions (Bike) Set & save your preferred speed, silence **Personal Settings** Set & save your preferred speed beeps and alerts, switch units of measure Intelli-Step ™ Yes (Treadmills) Yes (Treadmills) Intelli-Guard ™ Yes (Treadmills) Yes (Treadmills) Manual, 41" - 55" (104 - 139 cm) Desk Height Adjustment Works With Your Existing Desktop Surface/Material 1" Thick HD Composite Board, Durable Laminate Standing Desk. **Desk Lift Speed**

USB Charging Port

12.5" W x 3" D x 2" H (Console)

DT7 ED Disp

White LED Display
Distance, Calories Burned, Time, Speed,

Step Count (Treadmills), Revolutions (Bike)
Set & save your preferred speed, silence
beeps and alerts, switch units of measure

Yes (Treadmills)

Yes (Treadmills)

Electric, 40"-53" (101-134 cm)

1" Thick HD Composite Board, Durable Laminate

25 mm/second

Bluetooth

38" W x 29" D or 48" W x 29" D (Desktop)



Dimensions

USB/Bluetooth



MOVEMENT

Whether walking, standing, or pedaling, choose from a variety of activity options to fit your office's unique layout and culture.





C3 Under-Desk Bike

The C3 under-desk bike is the perfect complement to cycling and standing. Space-saving dimensions, silent operation, and remarkable energy efficiency make the C3 an office favorite. The bike is easily maneuvered when not in use, allowing the desk to double as a standing desk.



TR1200 Under-Desk Treadmill

The TR1200 is the world's top-selling office treadmill, chosen by global companies and small businesses alike. Designed to operate continuously for the majority of the workday, this treadmill is suited for active professionals and communal use by small teams.



TR5000 Under-Desk Treadmill

The TR5000 is Workplace's flagship treadmill, featuring commercial components and a high-mileage, maintenance-free walking surface. Contemporary design and minimal dimensions make for seamless implementation, while all-day operation allows for company-wide use.

SPECIFICATIONS

BIKES	C3	
Dimensions	27"L x 21"W x 36" to 46.5"	
Flywheel	18 lbs	
Seat Adjust	Height - 19 Positions	
Resistance System	Magnetic - Eddy Current	
Resistance Levels	16 Levels - Up to 300 Watts	
Transport	2 Rear-Mounted Wheels	
Product Weight	94 lbs / 43 kgs	
Max User Weight	400 lbs / 181 kgs	

TREADMILLS	TR1200	TR5000
Dimensions	63"L x 28.5" W x 7.25" H	63" L x 28.5" W x 7.25" H
Step-Up Height	4.6"	4.6"
Belt Size/Type	20" W x 50" L, 2-Ply	20" W x 50" L, Maintenance-Free Habsit
Drive Motor	2.25 HP High Torque Continuos Duty DC	Industrial-grade 3 HP Continuous Duty DC
Deck/Suspension	6 Independent Compression Shocks, 3/4" Phenolic with Brace	6 Independent Compression Shocks, 1" Phenolic with Brace
Side Rails	Non-Slip Plastic	Black Anodized-Aluminum
Speed	0.4-4.0 MPH (Max. Speed default 2.0 MPH)	0.4-4.0 MPH (Max. Speed default 2.0 MPH)
Transport	2 Front-Mounted Wheels	2 Front-Mounted Wheels
Max. User Weight	350 lbs	400 lbs
Avg. Amp Draw	2.7 Amps (170 lb User at 2 MPH)	1.8 Amps (170 lb User at 2 MPH)
Product Weight	114 lbs	119 lbs



INNOVATIONS AT WORK







SAFETY

Walk with confidence. Workplace safety features promote wellbeing for you and your working environment. Intelli-Guard™ stops your treadmill belt's motion when you step away for more than 20 seconds, and proprietary interlocking frame design enhances desk stability, keeping your focus on the task at hand.



YOUR ACTIVITY, YOUR APPS

It's your data. Track it where you want it.
All activity information, including steps,
distance, and calories is collected via seamless
Bluetooth* for transfer to your favorite Apple
Health and Google Fit enabled apps.



CUSTOMIZABLE DESIGNS

Take your workspace personally. Customizable options are available for DT5 and DT7 models, including desktop width, colors, and modular additions. Or use your existing standing desk and a DT3 console to craft an entirely unique creation.



PERSONALIZED SETTINGS

Your desk on your terms. All *Workplace* models come with adjustable settings for maximum speed, audible alert volume, units of measure, and more, perfect for meeting corporate requirements or adding personalizing you experience.

*Requires a DT5 or DT7 console

PRIVACY PANEL

Professional atmospheres demand tasteful presentation. Immediately improve the aesthetic of your treadmill desk or bike desk with the desk privacy panel. Conceal unwanted cables and wires, subdue potentially distracting user motion, further quiet noise, and benefit modesty for all types of office attire. The privacy panel attaches to your LifeSpan DT5, DT7 and seated desks to produce immediate benefits.





Compare Specs

MOVEMENT

C3



Length: 27" / 68 cm Width: 21" / 53 cm Weight: 94 lbs / 43 kg

Warranty: Frame - Lifetime Parts - 2 Year Labor - 1 Year

TR1200



Length: 63" / 160 cm Width: 28.5" / 72.4 cm Weight: 114 lbs / 60 kg

Warranty: Frame - Lifetime Motor - 3 Years Parts - 2 Years Labor - 1 year

TR5000

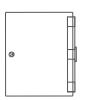


Length: 63" / 178 cm Width: 28.5" / 69 cm Weight: 119 lbs / 66 kg

Warranty: Frame - Lifetime Motor - 3 Years Parts - 2 Years Labor - 1 year

DESK

DT5



Width: 38" / 96.5 cm or 48" / 121 cm Depth: 29" / 73 cm Weight: 80 lbs / 36 kg DT7



Width: 38" / 96.5 cm or 48" / 121 cm Depth: 29" / 73 cm Weight: 108 lbs / 48 kg Colors



Pantone Cool Gray 3 C Acajou



*Absolute



*Hardrock Maple



*Wild Cherry

* Custom colors available in 48" desktop only.

CONFIGURATIONS

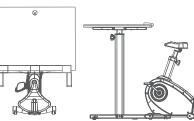
Bike Desk

ASSEMBLED Width: 38" / 96.5 cm

Depth: 47" / 119 cm

Seat Height:

36" / 91 cm to 46" / 117 cm



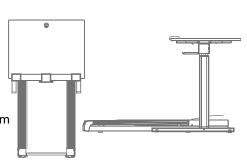
Treadmill Desk

ASSEMBLED

Width: 38" / 96.5 cm or 48" / 121 cm

Depth: 68.5" / 174 cm

Step-Up Height: 4.6" / 11 cm











Improve cognition, inspire ingenuity and promote health, all without going outside of budget. Whether for your personal office or implemented company wide, *Workplace* products are designed to benefit your productivity in your unique environment and on your terms. Allow one of our qualified professionals to customize a solution to fit your unique requirements.

